2016-2017 Adopted Budget in Brief



The mission of the City of San José is to provide quality public services, facilities, and opportunities that create, sustain, and enhance a safe, livable, and vibrant community for its diverse residents, businesses, and visitors.

The 2016-2017 Adopted Operating and Capital Budgets for the City of San José total \$3.2 billion. With this funding, the City will continue to deliver a wide range of services to the City's residents and businesses. These include, but are not limited to, police, fire, parks, recreation, library, economic development, airport, waste water treatment, sewer system, recycling and garbage, housing, traffic, and other neighborhood services.

Although the City's budget is in a fairly stable position, it is not robust; the lack of resources has not allowed the City to restore services to pre-recession levels. The voter approval of a local Sales Tax measure in June 2016 will help address some of the City's most urgent and critical needs. This one-quarter cent sales tax measure will provide an estimated \$40 million annually, with \$30 million generated in the first year given the implementation date (October 2016) of the measure.

The Adopted Budget balances many competing community and organizational needs and maintains the City's strong commitment to budget stability. Consistent with the Mayor's March and June Budget Messages for Fiscal Year 2016-2017, as approved by the City Council, as well as other City Council priorities, recent outreach and surveys, and other departmental and organizational priorities, major actions included in the Adopted Budget focus on the following priority themes:

- ✓ Save (setting aside resources to ensure fiscal stability)
- ✓ Invest and Innovate: Safety (investments that address public safety needs)
- ✓ **Invest and Innovate: Economic Opportunity** (investments that expand opportunities for our residents and businesses)
- ✓ **Invest and Innovate: Our Future** (investments that better position the City moving forward)
- ✓ Invest and Innovate: Our Community (investments that support a vibrant community)
- ✓ Invest in Making San José America's Most Innovative City: (investments that support innovation and strategic partnerships as well as increase transparency and community input)





INSIDE

- San José at a Glance
- Balancing the Budget
- Service Delivery Highlights
- Capital Budget Highlights
- Roster of City Officials
- Managing Our Finances

San José at a Glance

Basic City Facts

FOUNDED: 1777; California's first civilian settlement **INCORPORATED:** March 27, 1850; California's first incorporated City, and the site of the first State capitol

General Data

Population	1,042,094
Registered Voters	411,607
Median Household Income	\$87,210
Miles of Streets	2,432
Miles of Alleys	2
Area of City (square miles)	180.6

Major Employers

Santa Clara County	17,800
Cisco Systems	14,000
City of San José	6,159
San José State University	4,300
Western Digital/HGST	3,000
eBay	2,800
Paypal, Inc.	2,800
IBM Corporation	2,800
Adobe Systems Inc.	2,100

Airport*

Size	Approx. 1,050 Acres
Terminals	2
Runways	3
Hours of Operation	24
Number of Passengers	10.2 Million

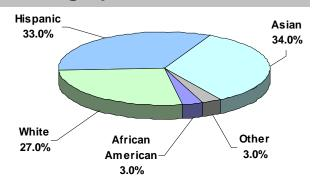
Environment and Utilities*

Miles of Municipal Sewer Mains	2,250
Tons of Recycled Materials	83,239
Tons of Yard Trimmings	115,682
Tons of Used Motor Oil	229

Parking*

Parking Meters	2,566
Parking Lots (967 total spaces)	6
Parking Garages (6,174 total spaces)	8

Demographics



Public Safety*

Police Stations	1
Emergency Police Calls	545,000
Non-Emergency Police Calls	374,000
Fire Stations	33
Fire Companies/Squad Units	43/3
Emergency Fire Department Calls	69,700
Non-Emergency Fire Department Calls	17,000
Emergency Medical Calls	53,500
Fires	2,100

Neighborhood Services*

Park Sites**	200
Park Amenities:	
Basketball Hoops	152
Exercise Courses	35
Multi-Use Fields	98
Skate Parks	7
Swimming Pools	6
Tennis Courts	92
Park Acreage**	3,487
City-Operated Community Centers	12
Partner-Operated Re-Use Sites	39
Participation in Recreation Programs	
at Community Centers	904,926

Libraries*

Number of Outlets:

Main Library	1
Branches (including Village Square)*	* 23
Items Checked Out (Circulation)	9,738,000

^{*} Current counts or 2015-2016 year-end estimates

^{**} Data represents City services (excludes school data)

San José at a Glance

2016-2017 Adopted Budget

GENERAL FUND

Fire	202,884,192
City-Wide Expenses	127,784,827
Capital Improvements	70,218,000
Parks, Recreation & Neighborhood Services	68,232,018
Planning, Building & Code Enforcement	50,498,489
Public Works	42,039,215
Library	30,678,634
Transportation	29,423,980
Transfers to Other Funds	28,011,710
City Management (Manager and City Council)	27,469,618
Finance and Human Resources	23,996,380
Information Technology	19,251,093
City Attorney	14,139,522
Other	13,962,660
Reserves	178,639,072
Total General Fund	\$1,271,288,298

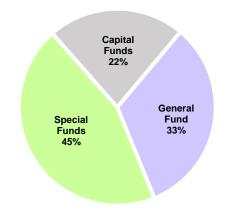
SPECIAL FUNDS

Airport	\$577,151,723
Waste Water Treatment Plant & Sanitary Sewer	333,419,892
Waste Mgmt (Garbage Collection/Recycling)	155,100,825
Housing	148,280,583
Convention and Cultural Facilities	68,163,693
Municipal Water	56,058,331
Storm Sewer Operations	49,993,591
Parking	33,665,282
Transient Occupancy Tax	29,745,074
Library Parcel Tax	20,789,137
Community Development Block Grant	16,151,010
Workforce Development	10,948,065
Other	236,210,549
Total Special Funds	\$1,735,677,755

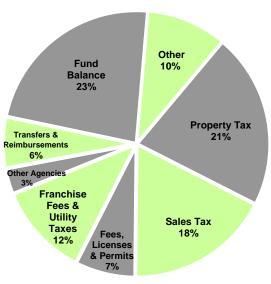
CAPITAL IMPROVEMENT FUNDS

ON IN THIS IN THE VEHICLE TO THE	
Traffic	\$183,686,087
Parks and Community Facilities	179,624,119
Water Pollution Control	139,847,493
Airport	107,029,143
Sanitary Sewer System	87,034,401
Municipal Improvements	40,360,000
Public Safety	30,515,993
Storm Sewer System	29,984,719
Library	18,920,875
Other	61,410,775
Total Capital Funds	\$878,413,605
TOTAL ALL FUNDS	\$3,885,379,658
Less Transfers, Loans & Contributions	(669,231,714)
NET CITY USE OF FUNDS	\$3,216,147,944

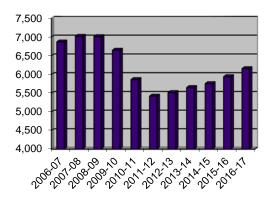
2016-2017 Adopted Budget



2016-2017 Sources of General Fund Revenues



Total City Positions



In the 2016-2017 Adopted Budget, the number of City positions totals 6,159, which is up 214 positions (3.6%) from the 2015-2016 Adopted Budget level of 5,945 positions.

Balancing the Budget

The General Fund is used to provide many of the basic services provided by the City, including police, fire, libraries, parks, recreation and neighborhood services, planning, building and code enforcement. The Adopted General Fund Budget Balancing Plan includes actions that allocate a \$6.9 million surplus as well as \$78 million of additional funding, which primarily consists of reserves or expenditure savings that are being carried over to 2016-2017 as well as the \$30 million from the local sales tax measure approved by the voters in June 2016. The table below shows the matrix of balancing strategies and dollars associated with each action.

General Fund Budget Balancing Plan (in	2016-2017		•	
	20	10 2017	01	igonig
2016-2017 Base Budget General Fund Surplus	\$	6,935	\$	6,935
Balancing Strategy				
Additional Source of Funds				
Beginning Fund Balance:				
Sales Tax – State Triple Flip Wind Down	\$	12,100	\$	0
2016-2017 Police Department Overtime Reserve		5,000		0
Police Department Vacancy Savings		5,000		0
Property Tax – Educational Revenue Augmentation Fund Excess		4,600		0
Development Fee Reserves		3,892		2,635
Cultural Facilities Capital Maintenance Reserve		3,708		0
Police Department Staffing/Operations Reserve		1,596		0
Employee Market Competitiveness Reserve		1,250		0
Staffing for Adequate Fire and Emerg. Resp. (SAFER) Grant Reserve		676		0
Other Revenue/Expenditure Savings/Reserve Liquidations		3,658		0
Sales Tax (June 2016 voter-approved Sales Tax Measure)		30,000		40,000
Grants/Reimbursements/Fees:				
Other Fee Programs/Reimbursements/Grants		3,163		668
PRNS Fees (e.g., Comm. Ctr. Rentals and Programs, HHPZ, Leininger)		1,918		2,015
Medical Marijuana		533		792
Library Fines and Fees		(135)		0
Other Revenue Changes:				
Property Tax		1,112		1,112
Transient Occupancy Tax		(869)		(869)
Overhead/Transfers from Other Funds		1,174		810
Subtotal Additional Source of Funds	\$	78,376	\$	47,163
Use of Funds				
Service Level Enhancements	\$	30,053	\$	17,869
Unmet/Deferred Technology, Infrastructure, and Maintenance		28,648		195
2015-2016 One-Time Funded Services		9,104		88
Earmarked Reserves (e.g., Budget Stabilization, Fire Station 37 Construction, Silicon Valley Regional Communication System)		10,386		0
2017-2018 Future Deficit Reserve		3,019		8,047
Development Fee Programs		3,431		2,301
Other Fee Programs/Grants/Reimbursements		4,417		2,261
New Infrastructure/Equipment Operations and Maintenance		1,787		2,160
Use of Reserves (e.g., Cultural Facilities, Committed Add., Def. Maint.)		(4,467)		(3,023)
Cost Reductions/Service Delivery Efficiencies/Fund Shifts		(1,067)		(575)
Subtotal Use of Funds	\$	85,311	\$	29,323
Total Balancing Strategy Remaining Balance	\$	(6,935)	\$	17,840

Public Safety



Key Public Safety Services

Crime Prevention
Emergency Medical Services
Emergency Preparedness
Fire Prevention
Fire Suppression
Independent Police Oversight
Police Investigations
Police Patrol
Public Education



Expected Service Delivery

Police Services

- ☐ Respond to high priority calls for service and emergencies in a timely and effective manner
- ☐ Investigate crimes effectively and seek successful prosecution of criminals
- ☐ Continue efforts to deter gang violence
- ☐ Prompt review of police complaints by the Independent Police Auditor

Fire Services

- Respond to fires, medical calls, and other emergencies in a timely and effective manner
- Provide regulatory enforcement of fire and hazardous materials codes through inspection activities
- ☐ Investigate fire causes effectively
- ☐ Continue regional all-hazard emergency management and San José Prepared!

- **Police Field Patrol Community Service Officers:** adds 14.0 Community Services Officers, 4.0 Senior Community Service Officers, and 1.0 Supervising Community Services Officer (bringing staffing level to 73) to respond to lower priority calls, thereby increasing capacity for existing Police Officers to respond to higher priority calls.
- **Police Overtime:** adds \$5 million in one-time overtime funds to continue backfilling for patrol vacancies, maintain targeted enforcement of high crime activity through suppression cars, and backfill for civilian vacancies.
- **Sworn Police Officers:** adds 41.0 sworn Police Officer positions effective February 2018.
- **Body Worn Cameras:** adds \$1.2 million ongoing to implement a Body Worn Camera program for the Police Department.
- **Police Department Division of Medical Marijuana Control:** establishes a new division in the Police Department including the addition of 2.0 civilian positions that will coordinate regulatory efforts across multiple City departments and agencies.
- **Police Helicopter:** adds one-time funding of \$535,000 to repair the Police Department's helicopter, extending its service life.
- **Police Technology:** adds one-time funding for technology investments, including the replacement of the Police Department's Business Permit and Licensing software and new programs that increase efficiency in location-based social media intelligence gathering, and better connect the Police Department records management system and the State-wide shared gang database.
- **Police Civilian Management:** adds a civilian Deputy Director position for the Bureau of Technical Services to assist in implementing data analytics tools to help reduce high-frequency and geographically-focused crimes.
- Anti-Human Trafficking and Domestic Violence Prevention: adds ongoing funding to provide continued support to the South Bay Coalition to End Human Trafficking (\$50,000) and the Domestic Violence Prevention Program (\$15,000).
- **School Crossing Guard Program:** adds 2.25 School Crossing Guards through June 30, 2018 to provide additional staffed intersections to areas that score highest on the Department of Transportation's criteria with specific emphasis on adding crossing guards at Steindorf Elementary and near O.S. Hubbard Elementary schools.
- *Fire Engine/Squad Unit Staffing:* adds 12.0 new positions, reallocates staff from two squad units, and reclassifies existing positions to restore Fire Engine companies
- Fire Minimum Staffing Overtime: restores ongoing overtime funding of \$2.4 million to maintain Fire Department sworn minimum staffing levels, which prevents the "browning out" (placing out of service) of fire companies due to staff absences.
- Office of Emergency Services (OES): adds permanent and one-time staffing resources (2.0 positions) and one-time non-personal/equipment to support OES and the Emergency Operations Center, including the reinstatement of the Community Emergency Response Team (CERT) training programs.

Neighborhood Services



Key Neighborhood Services

After School Programs Anti-Graffiti and Anti-Litter Code Enforcement Libraries Senior Services Animal Care Services At-Risk Youth Services Community Centers Park Facilities



Expected Service Delivery

Parks and Community Services

- ☐ 12 City-operated community centers
- ☐ 39 re-use community centers
- ☐ Recreation programs and classes
- ☐ Summer Aquatics program
- ☐ Parks and trails
- ☐ Senior Nutrition and Wellness Program
- ☐ Anti-gang activities
- ☐ Anti-graffiti efforts

Code Enforcement

- ☐ Code Enforcement field inspection services for emergency and priority complaints within 24 72 hours
- ☐ Proactive enforcement of vacant buildings

Library Services

- ☐ Branch Libraries:
 - 6 days/47 hours per week
 - First full year of new Village Square Branch Library

□ Dr. Martin Luther King, Jr. Library:

- 7 days/77 hours per week during academic year
- 7 days/63 hours per week when the University is not in session

Animal Care and Services

 Animal Care and Services to focus on health and safety related calls

- **Library Programs:** adds 5.33 positions to support the new San José Public Library Works Center, increased and enhanced Early Education programming, continued Library educational partnerships, and new programming at the MLK Library Teen Center.
- Library Fines and Fees: adjusts library fines and fees as follows: reduce the Overdue Materials Fine from \$0.50 per day/\$20 maximum per item to \$0.25 per day/\$5 maximum per item; eliminate the Held Materials Fine of \$3; and reduce the handling fee from \$20 to \$10 for Damaged Materials and Lost Materials and Equipment. To offset the projected revenue loss of \$135,000, reduces personal services and non-personal/equipment funding by \$135,000 on a one-time basis.
- Fundraising, Planning and Staffing for a Community Center for the Vietnamese-American Community: adds one-time funding for planning and to help launch private fundraising for the development of a Vietnamese-American Community Center, and adds 4.0 temporary positions to support operations.
- Placemaking: Viva CalleSJ and ¡VivaParks!: adds one-time personal services funding for six temporary positions and one-time non-personal/equipment funding to continue placemaking and activations efforts through October 2016 with Plaza de Cesar Chavez, Viva CalleSJ, and ¡Viva Parks!; and expands the program to support the activation of Chris Hotts Parks and additional Downtown activation
- Parks Rehabilitation Strike Team: creates a Parks Rehabilitation Strike Team (7.75 limit-dated positions), which will be funded by the Subdivision Park Trust Fund, as part of a three-year program that will address deferred maintenance and infrastructure backlog issues at parks and recreation facilities.
- **Regional Parks-Monday Opening:** adds a net 2.5 positions to open regional parks on Mondays, including Almaden Lake, Alum Rock, Emma Prusch Farm, and Overfelt Gardens Parks. As a budget balancing action in 2009-2010, those parks were closed on Mondays, which was traditionally the slowest day of the week.
- **Fee Activity Program:** adds new positions and reallocates existing resources to support fee activities, offset by fee revenue. This includes allocating \$500,000 for the city-wide Scholarship Program to promote affordable access to recreation programs.
- Animal Care and Services: adds funding for one vehicle for the Animal Care and Services Program for Animal Control Officers, one mail inserter to manage licenses for cats and dogs, and funding for a mobile spay and neuter clinic. Also adds capital funding of \$340,000 to renovate the animal intake area, paint the main public adoption area, and replace landscaping.
- Cadillac Neighborhood Pilot: adds 2.0 temporary positions to support an 18-month program in the Cadillac neighborhood analogous to "Project Crackdown" of the 1990s that uses principles of community partnership, neighborhood empowerment, and coordination of a broad range of City services to address the problems of gangs, drugs, and neighborhood blight.

Community & Economic Development



Key Community & Economic Development Services

Building Permits
Development Services
Economic Development
Housing Services
Land Use and Planning
Local & Small Business Technical Services
Public Art and Cultural Events
Real Estate Services
Workforce Investment Network



Expected Service Delivery-----

Economic Development

- Attract and retain companies, with focus on clean technology and emerging technology companies
- ☐ Provide a range of workforce programs and services for displaced workers
- ☐ Manage the City's real property assets

Planning and Building Services

- ☐ Provide excellent development review process customer service
- ☐ Provide expedited plan review services

Housing Services/Community Development Block Grant (CDBG)

- ☐ Continue efforts to end chronic homelessness
- ☐ Continue to use available funds to increase the affordable housing supply
- ☐ Continue to employ a place-based, neighborhood-focused strategy

Arts and Cultural Events

☐ Through arts and cultural development programs, maintain a culturally vibrant community

- **Development Fee Programs:** adds resources, including approximately 20 positions, to support the development fee programs (Building, Planning, Public Works, Fire) with no general fee increases necessary to meet service delivery demands. Resources will be added to improve customer service and cycle times for the Permit Center, address plan review workload and peak staffing needs; improve development program webpages and education materials; support recruitment and employee retention efforts; and provide necessary equipment and technology, such as vehicles and Plan Grid software for inspectors.
- Integrated Permit System Implementation: adds resources to ensure the successful implementation of the new integrated permit system, including project management services and positions to lead the technical aspects of designing and testing the new system and backfill the subject-matter experts in Development Services to keep up with the ongoing workload.
- Housing Program Support: adds 1.0 Development Officer for two years to provide the capacity needed to address additional workload from new homelessness programs to support the more immediate crisis facing unsheltered individuals. The new programs include: safe parking, warming centers, temporary church shelters, mobile hygiene services, and other interim housing solutions. Adds two positions and \$100,000 for contractual services for the Apartment Rent and Anti-Retaliation and Protection Ordinances.
- Neighborhood Blight: adds one-time funding of \$330,000 to combat blight in highly effected neighborhoods.
- Airport Attraction Program: establishes an Airport Attraction Program Reserve of \$425,000 to promote San José as a travel destination in foreign markets. With recent growth in long-haul flights, these funds will be used to launch a concerted effort to promote San José in key markets that have international air service ties to Norman Y. Mineta San José International Airport.
- Business and Jobs Support: adds one-time funding for the following: \$1.47 million to continue the SJ Works youth jobs initiative, \$1.0 million to secure a permanent site for the San José Stage Company, \$352,000, partially offset by grant funds from the California High Speed Rail Authority, to continue the coordination of the Diridon Station Area Plan, \$200,000 to continue the Manufacturing Jobs Initiative, \$200,000 to support business outreach and development, \$200,000 for Pre-Development Activities, and \$100,000 to support small property and business owners in creating Business Improvement Districts. Additionally, adds 1.0 Staff Technician in the Workforce Development Division to provide administrative support and help pursue grant opportunities.
- Arts and Culture: makes permanent 1.0 Arts Programs Coordinator position and shifts 0.6 Senior Arts Programs Coordinator from capital funds to the Transient Occupancy Tax Fund to assist with: securing a permanent site for the San José Stage Company, the City Rotunda Lighting Program, the city-wide creative art place making initiative, San José Creates & Connects, and the City Hall Plaza.

Transportation & Aviation Services



Key Transportation & Aviation Services

Airport Operations
Landscape & Tree Maintenance
Parking Services
Street Pavement Maintenance
Traffic Capital Improvements
Traffic Maintenance
Traffic Safety Education
Transportation Planning and
Project Delivery



Expected Service Delivery

Airport Operations

- Operate the Norman Y. Mineta San José International Airport (SJC) in a safe and efficient manner
- ☐ Deliver positive, reliable and efficient air traveler services and amenities; compete for community air service destinations and frequencies
- ☐ Preserve Airport assets and facilities through cost effective maintenance and operations
- ☐ Provide mandatory security, safety, and regulatory compliance for air service operations

Transportation Operations

- Provide a safe transportation system for the traveling public through effective engineering, and enforcement
- ☐ Focus limited available funding for street infrastructure maintenance on facilities having the highest use and economic significance
- ☐ Build and encourage use of multi-modal transportation options supporting economic development and the Envision San José 2040 General Plan

- Pavement Maintenance 2016 Sales Tax Ballot Measure: adds \$17.7 million for pavement maintenance supported by the June 2016 voter-approved Sales Tax measure. In total, approximately \$30 million in new pavement maintenance funding is included in the 2016-2017 Adopted Capital Budget, which is sufficient to cover the annual need for pothole repairs and maintenance of major streets.
- **Special Assessment District Landscape Projects and Staffing:** adds one Arborist position to support special district stakeholder coordination along with funding of \$1.2 million for design and renovation of aging landscape.
- **Neighborhood Traffic Calming//Vision Zero:** extends one position to support the completion of funded City-wide Pedestrian Safety and Traffic Calming projects, helping to address adverse neighborhood speeding conditions. Creates a \$1 million city-wide program for traffic safety and calming with \$100,000 allocated to each Council District.
- Walk n' Roll Staffing Alignment: adds temporary staff to support Walk n' Roll traffic safety classes, events, and provide outreach to community groups and agencies.
- **Regional Rail Planning:** adds one position to support transportation and environmental planning and design coordination related to regional rail projects, such as BART, and the California High Speed Rail to San José's Diridon Station.
- Transportation Innovation Program Manager: adds one position to support implementation of civic innovation programs requiring transportation resource input. The position will serve as the point person for the Transportation Innovation Zone and focus on the growing technical innovation opportunities within the transportation industry.
- **Enhanced Parking Meter Maintenance:** adds one position to provide additional support to address increased diagnostic, maintenance, programming, and revenue collection workload resulting from the 2014 parking meter upgrade to Smart Meter technology and pavement embedded parking sensors.
- Airport Concession Plan Consultant: adds one-time funding of \$100,000 for consultant services to provide recommendations on Airport concession models to optimize sales, revenues, facility use, and customer service.
- **Planning and Development Training:** adds one-time funding of \$25,000 for project management training for Airport Planning and Development staff and City partners to help staff implement well-defined, efficient processes for capital project delivery.

Environmental & Utility Services



Key Environmental & Utility Services

Energy Conservation Efforts
Garbage Collection & Recycling
"Green" Building Program
Municipal Water System
Neighborhood Cleanups
Sanitary Sewer Maintenance
Storm Sewer Maintenance
Water Pollution Control Plant
Water Recycling



Expected Service Delivery

- ☐ Build, operate, and maintain the City's wastewater, recycled water, and potable water utility infrastructure to ensure system reliability and public health and safety
- ☐ Support sustainable infrastructure, equipment, and behaviors throughout the community through education, public-private partnerships, and leadership of the City's Green Vision
- ☐ Consolidate the City's illegal dumping response and prevention efforts to increase efficiency and effectiveness of city-wide clean-up efforts and protect environmental health
- ☐ Collect, process, recycle, and dispose of solid waste to maximize diversion from landfills and protect public health, safety, and the environment
- ☐ Promote the health of the environment and South Bay Watershed through collection, treatment, and management of wastewater and stormwater runoff
- ☐ Lead implementation on four Green Vision goals:
 Goal 2: Reduce per capita energy use by 50 percent;
 Goal 3: Receive 100 percent of our electrical power
 from clean renewable sources; Goal 5: Divert 100
 percent of the waste from our landfill; and Goal 6:
 Recycle or reuse 100 percent of our wastewater

- *Illegal Dumping Response and Prevention:* to provide an enhanced and more concerted response to illegal dumping, adds and realigns City resources under the Environmental Services Department, including the addition of a Supervising Environmental Services Specialist to be the City's main point of contact for the expanded program. Additional funding will expand illegal dumping hot spot routes throughout the City for at least three years, as well as support enhanced neighborhood engagement.
- **Neighborhood-Led Beautification Days:** expands neighborhood clean-ups by providing funding for approximately six neighborhood-led beautification days for each of the City's ten Council Districts, which will bolster the current city-wide program.
- Large Item Collections: continues and expands the City's single-family dwelling large item collection program to allow for up to two three-item pickups annually for each dwelling, and also enhances the current multi-family dwelling program.
- **Single Family Dwelling Waste Materials Processing Phase III:** adds a net \$2.6 million to sort and process all waste materials collected from an additional 30% of single-family residences (in the east and north portions of San José) prior to being sent to the landfill, with the goal of increasing the amount of materials recycled and diverting waste sent to the landfill. With this third phase, back-end processing will be funded for roughly 70% of the City's total single-family residences.
- Water Pollution Control Plant (Plant) Staffing: adds five positions at the Plant in order to provide adequate support and oversight of upcoming Plant Capital Improvement Program projects. The Plant Master Plan identifies approximately \$1.4 billion in improvements over the next ten years.
- *Infrastructure Improvements at the Plant:* adds funding to replace outdated equipment with current technology that will help improve operational efficiency at the Plant and help mitigate greater repair costs in the future.
- **Sanitary Sewer Maintenance Staffing:** adds four positions in the Transportation Department to create one additional sewer repair crew that will provide adequate staffing to address sanitary and storm sewer repair requests in a timely manner and help eliminate the repair backlog.
- Rate Changes: overall, Sewer Service and Use Charge rates increased 5.5% with varying rates for commercial and industrial customers based on their corresponding sewer flow characterization parameters. Recycle Plus rates increased 2.5% for multifamily dwelling units, while no rate increase was brought forward for single-family dwelling units. Municipal Water System rates increased 3.0%, though this is anticipated to be further adjusted in 2016-2017 based on a pending analysis of water sources and usage. The Storm Sewer Service Charge rate will not change in 2016-2017.

Strategic Support



Key Strategic Support Services

Facility Maintenance
Financial Management
Fleet Maintenance
Human Resources
Information Technology
Mayor, City Council and Appointees
Public Works



Expected Service Delivery

Attract and retain qua	alified employees
------------------------	-------------------

- ☐ Ensure that the City's finance and technology resources are protected and available to address the short and long-term needs of the community
- ☐ Maintain a safe and healthy work environment
- Oversee the City's capital projects, ensuring on-time and on-budget delivery of facilities
- ☐ Manage space usage at City-owned facilities

	Maintain	City	facilities	equipment,	and	webicles
_	Maintain	City	racinues,	equipment,	and	verncies

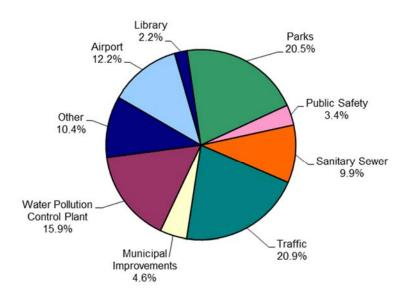
- ☐ Provide legal representation and legal transactions
- ☐ Provide audit services
- ☐ Facilitate the City's legislative process
- ☐ Provide strategic leadership and manage city-wide service delivery
- ☐ Provide quality retirement services and maintain financially sound pension plans

- Office of Innovation and Digital Strategy: adds 1.0 Deputy City Manager and 1.0 Senior Executive Analyst in the City Manager's Office and reassigns the Data Analytics Team to this new Office to implement the new Smart Cities Vision, including facilitation of the Administration's Civic Innovation Cabinet.
- Office of Immigrant Affairs: adds one-time funding of \$250,000 to support translation and interpretation services, customer service training, civic engagement, and additional resources for the Office of Immigrant Affairs in the City Manager's Office.
- Facilities Maintenance: replaces four portable generators that are out of compliance with emission standards; adds one-time funding to address wire theft; adds supplemental security coverage on City Hall Plaza during night and weekend hours.
- **Master Address Database:** adds funding for 1.0 Geographic Information Systems Analyst position through June 30, 2018 in the Public Works Department to compile a Master Address Database, which may help improve Fire and Police emergency response times and enable better use of data analytics for service delivery and efficiency improvements.
- Technology Investments: adds 2.0 Supervising Applications Analysts to restore critical capacity to the Network Team and management of the Enterprise Business Systems Team; adds 250,000 to complete the secondary data center; adds \$150,000 to support direct fiber connection to Microsoft and Amazon cloud services; realigns staff classifications and adds one-time funding of \$500,000 to implement virtual desktop infrastructure (VDI); and adds \$500,000 to the Human Resources/Payroll/budget Systems upgrade project to help ensure complex technical issues are addressed and the project meets expected "go-live" dates.
- **General Liability Claims Self-Insurance Study:** adds \$80,000 for an actuarial study to evaluate whether the City should continue its self-insurance program for general liability claims or obtain insurance through a third party insurer.
- Human Resources: adds 1.0 Assistant Director position to provide high-level support to the department; adds 1.0 Senior Analyst position for extended absence management for protected leaves (e.g., Family Medical Leave Act) and unprotected leaves; increases funding for the Workers' Compensation Claims third party administrator contract for claims administration services and continues an Adjuster to address the backlog of claims processing; adds a number of limit-dated positions to assist in recruiting and hiring efforts, coordinate and administer Requests For Proposals (RFPs) for benefits, including an RFP for new medical plans, and facilitate the revision of critical job class specifications; adds one-time funding of \$25,000 for a career fair and funding of \$82,000 for medical benefits software to support the Affordable Care Act.
- *City Attorney's Office:* adds 1.0 Legal Analyst II position and temporary staff through June 30, 2017 to assist transactional attorneys supporting the Planning, Building and Code Enforcement and Environmental Services Departments; also shifts on a one-time basis staff from the General Fund to the Water Utility Fund for City Attorney staff work that will support the Municipal Water System; adds one-time funding of \$60,000 to upgrade the City Attorney's case management software.

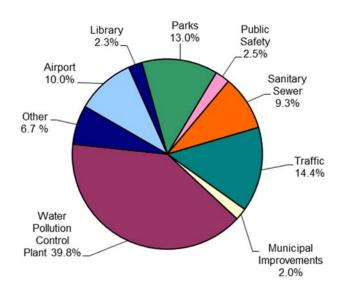
Capital Budget Highlights

The CIP consists of 14 capital programs. The following pie charts depict the funding uses by capital programs and percentage of funding for the 2016-2017 Capital Budget and the 2017-2021 Capital Improvement Program. Major projects to be completed over the next five years are highlighted in the sidebar.

2016-2017 Adopted Capital Budget Use of Funds (\$878.4 million)



2017-2021 Capital Improvement Program Use of Funds (\$2.4 billion)



Major Projects to be Completed Over the Next Five Years

2016-2017 Projects

Alviso Storm Pump Station
Almaden/Vine Downtown Couplet (OBAG)
Autumn Street Extension
Cadwallader Reservoir Rehabilitation
Chynoweth Avenue Green Street
Emergency Vehicle Preemption Service
Fire Station Alert System
Iris Chang Park Development
Lake Cunningham Bike Park
Large Trash Capture Devices

LED Garage Lighting Upgrade

Martial-Cottle Community Garden

Monterey – Riverside Relief Sanitary

Monterey – Riverside Relief Sanitary Sewer Improvements

Overfelt Garden Improvements
Park Avenue Multimodal Improvements
Plata Arroyo Park Improvements
Silver Leaf Park Renovation

Water Meter Replacements
San José Civic Auditorium HVAC Rehabilitation
TRAIL: Penitencia Creek Reach 1B (Noble

Avenue to Dorel Drive)

TRAIL: Thomspon Creek (Tully Rd-Quimby Rd)
Trimble Road and Capewood Lane Sanitary
Sewer Improvements

2017-2018 Projects

Airfield Geometric Implementation
Branham and Snell Street Improvements
Del Monte Park Expansion Phase II
Fowler Creek Park Improvements
Iron Salt Feed Station
Rincon South Park Development
The Alameda "Beautiful Way" Phase 2 (OBAG)

TRAIL: Coyote Creek (Story Road to Selma Olinder Park) TRAIL: Lower Silver Creek Reach 4/5A (Alum

Rock Avenue to Highway 680) TRAIL: Three Creeks (Lonus Street to Guadalupe River)

Watson Park Improvements

2018-2019 Projects

60" Brick Interceptor, Phase VIA and VIB Butcher Park Playlot Renovation Energy Generation Improvements Hathaway Park Renovation Southeast Ramp Reconstruction Terminal A Baggage Claim Escalators

2019-2020 Projects

Airport Rescue and Fire Fighting Facility
Fourth Major Interceptor, Phase VIIA
Treatment Plant Distributed Control System

2020-2021 Projects

Bollinger Road – Moorpark Avenue – Williams Road Sanitary Sewer Improvements Headworks Improvements Perimeter Fence Line Upgrades (Airport)

Roster of City Officials

CITY COUNCIL

City Council Districts

Roster of Elected Officials

DISTRICT

TELEPHONE/

	CITY COUNCIL	DISTRICT	E-MAIL	
	Sam Liccardo	Mayor	535-4800	
		·	mayoremail@sanjoseca.gov	
	Chappie Jones	1	535-4901	
			District1@sanjoseca.gov	
	Ash Kalra	2	535-4902	
\			District2@sanjoseca.gov	
	Raul Peralez	3	535-4903	
MANAGES AND			District3@sanjoseca.gov	
Z Z	Manh Nguyen	4	535-4904	
Austral for		_	District4@sanjoseca.gov	
1 Alter Surgyale Surgyale	Magdalena Carrasco	5	535-4905	
Santa Clara 5	Pierluigi Oliverio	6	District5@sanjoseca.gov	
X 3 Y			535-4906	
	TN	7	pierluigi.oliverio@sanjoseca.gov 535-4907	
Clarino Huy/29	Tam Nguyen	/	District7@sanjoseca.gov	
7 8	Rose Herrera	8	535-4908	
The Company of the Co	Rose Herrera	O	rose.herrera@sanjoseca.gov	
Sorting Services Control of the Cont	Donald Rocha	9	535-4909	
9 1 7	Bonaid Roena		District9@sanjoseca.gov	
Monte Sarano	Johnny Khamis	10	535-4910	
Los distres	Lyonany rankino	10	District10@sanjoseca.gov	
(10	<u> </u>			
3 10 3 1	<u> </u>			
	لم	City Manager Norberto Dueñas Phone: (408) 535-8100		
	\sim \perp			
1 _h ~~h'	~~~			
14-01		,	,	
Moreon In	10	<u>webmaster</u>	r.manager@sanjoseca.gov	

Managing Our Finances

current general credit Aa1/AA+/AA+ from Moody's, Standard and Poor's, and Fitch, respectively. These ratings by the three rating agencies together acknowledge the City's moderate debt levels, strong financial management, and proactive responsible leadership. The City of San José remains one of the highest rated large cities in California and the country. The City's strong credit ratings have saved taxpayers money due to lower financing costs for debt issuance including the three general obligation bond measures passed for park, library, and public safety improvements and other debt obligations. The City's Operating and Capital Budgets and the Comprehensive Annual Financial Report (CAFR) have received awards from the Government Finance Officers Association and the California Society of Municipal Finance Officers.

Accessing the Budget

On-line versions of the City of San José's 2016-2017 Adopted Operating and Capital budgets are posted on the City's website under the Budget Office at http://sanjoseca.gov/index.aspx?nid=5049.

These documents are also available at your public library. For more information about the City of San José Budget, please contact the City Manager's Budget Office at budgetoffice@sanjoseca.gov or at (408) 535-8144.